FURUNO

DOPPLER SONAR



FURUNO Doppler sonar DS-60 provides accurate, real-time information of ship's motion and water speed for safe berthing and docking operations





The DS-60 is a precision, 3-axis Doppler Sonar designed to output the required information for berthing and docking operation of vessels. It complies with IMO MSC.36(63), MSC.96(72), A.694(17) and A.824(19), designed for the vessels of 50,000 GT and greater, such as container vessels, VLCC and other tankers.

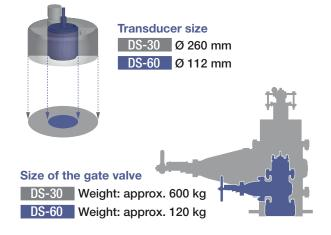
The DS-60 provides accurate information of ship's speed over a wide range. Speeds are detected relative to the ground or water for both fore-aft and port-starboard directions. The measurement capability at dead slow speed is vital for precise docking of huge tankers to oil loading/unloading facilities, as well as safe navigation in narrow channels or straits. Operation at high speed assists economical cruising in open seas.

While retaining the measurement accuracy of the DS-30, the DS-60 provides a greatly downsized transducer unit. This means that the time for installation and space required for installation will be reduced. The compact, high-frequency transducer measures ship's longitudinal (fore-aft) and transverse (port-starboard) speed, as well as water speed and direction under the hull.

The 8.4-inch color LCD display shows information in both alphanumerics and graphics. It offers three display modes: 3-axis speed, berthing and NAV data. The modes can be switched with the optional remote controller. For wing installation, IP56 waterproof box for the display is available (optional supply).

Comparison between DS-30 and DS-60

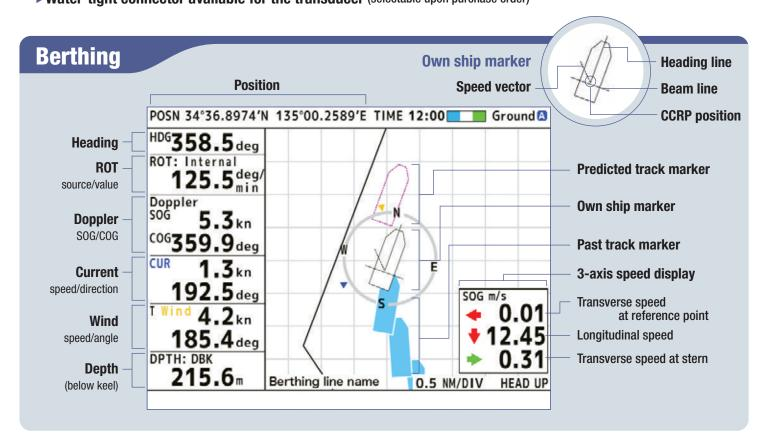
Thanks to the development of the new compact transducer, the size of the gate valve has been greatly downsized. This facilitates space-saving installation, and reduces the time for installation.

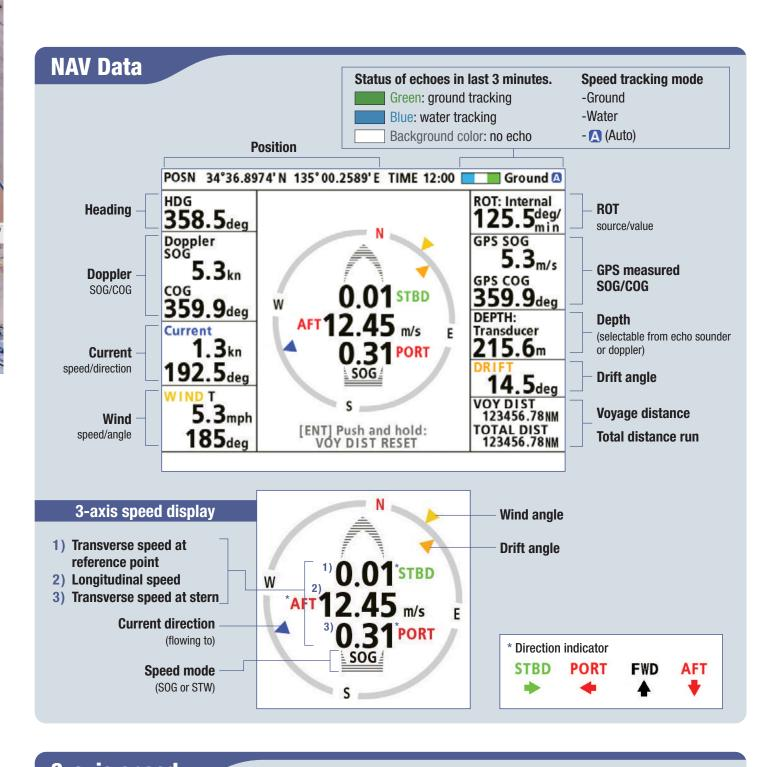


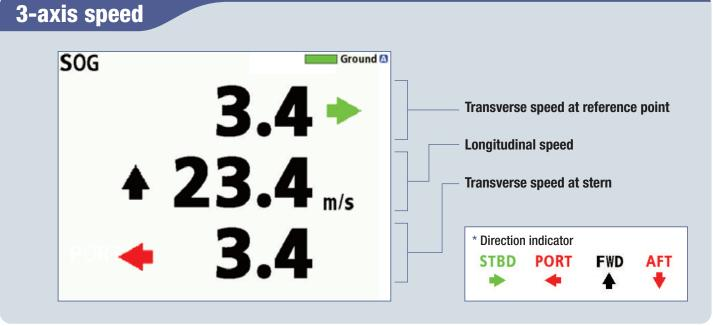
	DS-60	DS-30
Ground tracking inaccuracy	Ship's speed (less than 1 kn): ±0.01 m/s, whichever is greater Ship's speed (more than 1 kn): ±1.0 % or ±0.1 kn, whichever is greater	
Water tracking inaccuracy	±1.0 % or ±0.1 kn, whichever is greater	
Depth range	1-200 m	
Transducer diameter	Ø112	Ø260
Gate Valve diameter	Ø125	Ø326
Gate Valve weight	120 kg	600 kg



- ►Full compliance with IMO MSC.36(63), MSC.96(72), A.694(17) and A.824(19), required for the vessels of 50,000 GT and greater
- ▶ Delivers high precision measurement required for berthing and docking maneuvers
- ▶3-beam transmission reduces the effects of vessel's pitch and roll in order to output precision measurements
- ▶ Ground-tracking speed measurement range of up to 200 m
- ► Workload for installation has been greatly reduced thanks to its compact transducer unit
- ▶8.4-inch color LCD display gives high-legibility, real-time information in both graphics and alphanumerics
- ▶ Remote controller and dimmer controller available (optional supply)
- ► Waterproof box for the display for wing installation (optional supply)
- ► Additional remote display can be selected from color LCD (DS-600/RD-50) and red LED display (RD-20)
- ► Water-tight connector available for the transducer (selectable upon purchase order)







SPECIFICATIONS

PRODUCT NAME DOPPLER SONAR

MEASUREMENT RANGE OF SHIP'S SPEED

Fore-Aft -10.0 to 40.0 kn Port-Starboard -9.9 to 9.9 kn

MEASUREMENT DEPTH

Speed over ground 1 to 200 m below hull bottom Speed through water 0.5 to 25 m below hull bottom

ACCURACY

Ground-tracking (Ship's speed: less than 1 kn)

±0.01 m/s, whichever is greater

Ground-tracking (Ship's speed: more than 1 kn)

±1.0 % or ±0.1 kn, whichever is greater

Water-tracking $\pm 1.0 \%$ or $\pm 0.1 \text{ kn}$, whichever is greater Port-Starboard at stern $\pm 1.0 \%$ or $\pm 0.04 \text{ kn}$, whichever is greater

INPUT/OUTPUT SIGNALS

INPUT

IEC 61162 3
Alarm ACK 1
INPUT SENTENCES (IEC 61162)

 $ZDA,\,GLL,\,GGA,\,RMC,\,VTG,\,HDT,$

HDG, ROT, DBT, DPT, MWV

OUTPUT

Output Ports (IEC 61162) 5 LOG Pulse 4 Analog 5 Alarm output 4

MAIN DISPLAY

Screen Size 640 x 480 (VGA)

TRANSDUCER

Ultrasonic Frequency 320 kHz Number of Beams 3

POWER SUPPLY 100-240 VAC

ENVIRONMENT

Temperature

 $\begin{array}{lll} \mbox{Main Display} & -25\mbox{°C to } +55\mbox{°C} \\ \mbox{Other Units} & -15\mbox{°C to } +55\mbox{°C} \\ \end{array}$

Waterproofing

Main Display Front: IP56 Back: IP22

Distribution Box IP22
Tranceiver Unit/Junction Box IP44
Transducer/Transducer Tank/Gate Valve
IP68

EQUIPMENT LIST

Standard

1 Display Unit DS-600 1unit
2 Distribution Box DS-610 1unit
3 Transceiver Unit DS-620 1unit
4 Transducer Unit (Choose from 3 choices below) 1unit

Transducer Unit (Choose from 3 choices below)

1. Transducer (DS-630) and Gate Valve (DS-661)

2. Transducer (DS-630) and Transducer Tank (DS-660)

3. Transducer with Water-tight Connector (DS-631) and Transducer Tank (DS-660)

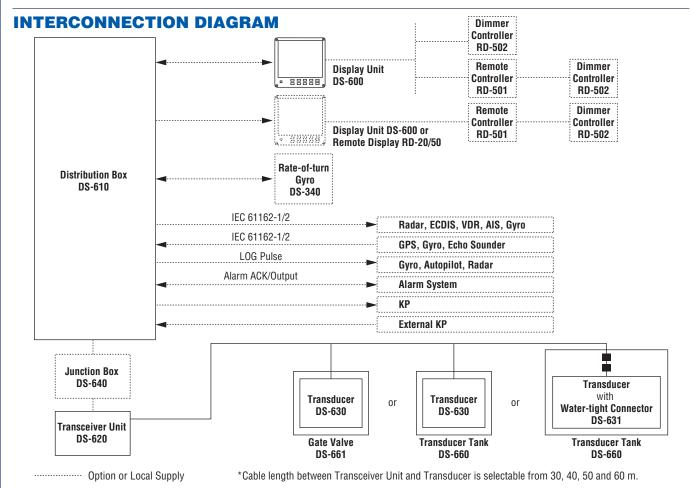
1set

5 Installation Material and Spare Parts

Option

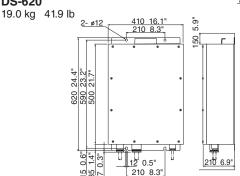
Display Unit (as a sub display)
Junction Box
Waterproof Box (for Display Unit DS-600)
DS-640
Waterproof Box (for Display Unit DS-600)
DS-605
Rate-of-turn Gyro
DS-340
Remote Controller
Dimmer Controller
RD-501

Bracket (for Display Unit DS-600) Flange (for Transducer Tank DS-660)

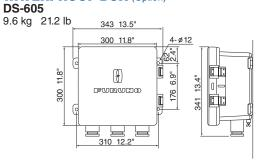


DISPLAY UNIT DS-600 (Flush mount) 2.1 kg 4.62 lb 240 9.4" 223 8.8" 4-ø6 9.4 8.8 240 228 223 223 8.8" 4-ø6 88888 DS-600 (with an optional bracket) 3.3 kg 7.28 lb 2.0_" 149 5.9" 288 11.3¹ 240 9.4¹¹ 9.4 260 10.2 279 240 88888 **DISTRIBUTION BOX DS-610** 20.0 kg 44.1 lb 620 24.4 580 22.8 2-ø 12 24.8" 22.6" 17.7" 26.

450 630 573 13.8" 148 5.8" TRANSCEIVER UNIT **DS-620**

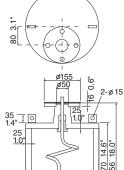


WATERPROOF BOX (Option)



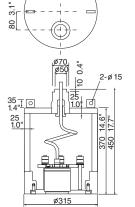
TRANSDUCER / TRANSDUCER TANK DS-630 / DS-660

installation with a flange *100.0 kg 220.5 lb



ø315

installation without a flange *96.0 kg 211.6 lb



*Weight of transducer tank

TRANSDUCER WITH WATER-TIGHT CONNECTOR / TRANSDUCER TANK

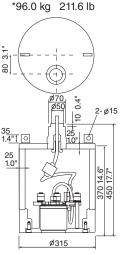
DS-631 / DS-660

installation with a flange

*100.0 kg 220.5 lb 80 2- ø15 35 1.4"‡ 💿 25 25 1.0"

Ø315

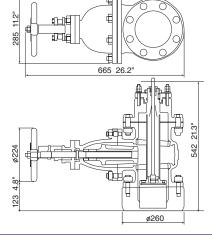
installation without a flange



*Weight of transducer tank

GATE VALVE DS-661

120.0 kg 264.5 lb



All brand and product names are registered trademarks, trademarks or service marks of their respective holders.

SPECIFICATIONS SUBJECT TO CHANGE WITHOUT NOTICE

FURUNO ELECTRIC CO., LTD. FURUNO DANMARK A/S Nishinomiya, Hyogo, Japan www.furuno.com

FURUNO U.S.A., INC. Camas, Washington, U.S.A. www.furunousa.com **FURUNO (UK) LIMITED** Havant, Hampshire, U.K. www.furuno.co.uk **FURUNO NORGE A/S**

www.furuno.no

vidovre, Denmark

FURUNO SVERIGE AB Västra Frölunda, Sweden www.furuno.se **FURUNO FINLAND OY**

Espoo, Finland www.furuno.fi FURUNO POLSKA Sp. Z o.o. Gdynia, Poland www.furuno.pl

FURUNO DEUTSCHLAND GmbH Rellingen, Germany www.furuno.de

FURUNO FRANCE S.A.S.
Bordeaux-Mérignac, France
www.furuno.fr

FURUNO ESPAÑA S.A. Madrid, Spain www.furuno.es **FURUNO ITALIA S.r.I.**

FURUNO HELLAS S.A.

Glyfada, Greed www.furuno.gr FURUNO (CYPRUS) LTD Limassol, Cyprus www.furuno.com.cy

FURUNO EURUS LLC St. Petersburg, Russian Fed www.furuno.com.ru

FURUNO SHANGHAI CO., LTD. www.furuno.com/cn

FURUNO KOREA CO., LTD. RICO (PTE) LTD Singapore www.rico.com.sg