### **SPECIFICATIONS OF FR-8062/8122/8252**

### ANTENNA RADIATOR

Slotted waveguide array open radiator Length 4 ft (XN12A) or 6 ft (XN13A)

Rotation Speed 24/36/48 rpm Wind Load 70 kt relative wind Beamwidth 4 ft (XN12A): Hor. 1.9, Vert. 22 6 ft (XN13A): Hor. 1.35, Vert. 22

**RF TRANSCEIVER** 

Frequency 9410 30 MHz (X-band)

Output Power FR-8062: 6 kW FR-8122: 12 kW FR-8252:

DISPLAY

12.1" color LCD Screen Size Effective Viewing Area 184 (H) x 246 (V) mm Pixel Number 600 (H) x 800 (V), SVGA

Effective Diamete Echo Colors 32 levels Echo Trail Gradation

Display Modes Head-up, Course-up\*\*, North-up\*\*, True motion\*\*\*

\*\* Heading data required \*\*\* Heading and speed data required

Range Units

Range Scales and Range Ring Intervals (nm)

1/8, 1/4, 1/2, 3/4, 1, 1.5, 2, 3, 4, 6, 8, 12, 16, 24, 36,

48, 64, 72, 96\* \*96nm available for the FR-8252 only

1/16, 1/8, 1/4, 1/2, 1, 2, 3, 4, 6, 12, 16, 18, 24 Rings:

Minimum Range 25 m on 0.25 nm range Range Discrimination 20 m or better

True or relative trails Trail Length

15, 30 sec., 1, 3, 6, 15, 30 min., 12, 24 hour., or continuous Trai

Trail Width Narrow, Normal

Plotting Facilities (Required optional board ARP-11) Auto Manual Acquisition:

Number of targets: 10 targets in 0.1-16 nm

AIS Functions (Data input from AIS is required) Sleeping, Activated, Dangerous, Selected, Lost targets Symbols:

Number of targets: 100 targets max.

### **INTERCONNECTION DIAGRAM** for FR-8252 Remote Controler Remote MJ-B24LPF0012-xxx+ Display MJ-A10SPF0007-050 MJ-A7SPF0007-050C External Alarm Buzzer GPS Navigator, Sounding Equipment ARP-11 AIS FA-150 AIS Interface Unit Analog RGB AIS FA-100 IF-1500AIS Video Output Kit Satellite Compass SC-50/110, Heading Sensor Gyro Converter PG-500 Gyrocompass RU-3423 Option or 12-24 VDC 100/110/115/220/230 VAC Shipyard Supply

### INTERFACE

IEC 61162 NMEA0183 Ver. 1.5/2.0

IEC 61162 NMEA0183, Analog RGB video(option) Output

### **ENVIRONMENT**

Temperature Antenna Unit:

-25C to +70C (-13F to +158F) -15C to +55C (5F to +131F) Display Unit:

Waterproofing Antenna Unit:

IEC60529 IPX5 (front panel)

### Display Unit: **POWER SUPPLY**

10.8-31.2 VDC, 3.2A\* FR-8062: 10.8-31.2 VDC, 3.2A 10.8-31.2 VDC, 3.8A\* 10.8-31.2 VDC, 5.0A\* FR-8122 FR-8252 \*24VDC (windless)

### **EQUIPMENT LIST**

### Standard

1. Display Unit	1 unit
Antenna Unit (Specify when ordering)	1 unit
3. Antenna Cable 10, 15, 20 or 30 m	1 pc.
4. Power Cable 3.5 m	1 pc.
5. Power Supply Unit for FR-8252	1 unit
6. Installation materials and spare parts	1 set

### Option

1. Rectifier RU-3423

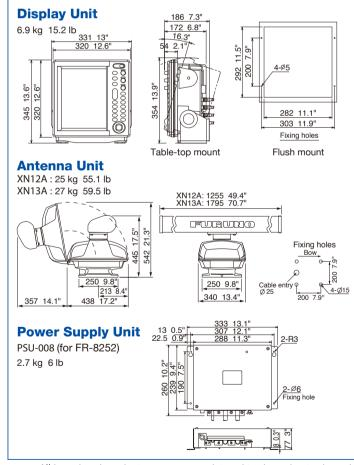
MJ-A7SPF0007-050C. 5 m 2. Interface Cable MJ-A6SPF0007-100. 10 m

3. External Alarm Buzzer OP03-136 4. Auto Plotter ARP-11 (built in display unit)

AD-100 Gvro Converter 6. AIS Interface Unit IF-1500AIS

7. Analog RGB Video Output Kit for remote display (built in display unit)

RCU-019-E



All brand and product names are registered trademarks, trademarks or service marks of their respective holders SPECIFICATIONS SUBJECT TO CHANGE WITHOUT NOTICE

FURUNO ELECTRIC CO., LTD. FURUNO DANMARK A/S **FURUNO U.S.A., INC. FURUNO (UK) LIMITED** 

**FURUNO NORGE A/S** 

**FURUNO SVERIGE AB** FURLING FINE AND OV FURUNO POLSKA Sp. Z o.o. **FURUNO DEUTSCHLAND GmbH FURUNO FRANCE S.A.S. FURUNO ESPAÑA S.A.** 

**FURUNO ITALIA S.r.I.** 

**FURUNO HELLAS S.A. FURUNO (CYPRUS) LTD FURUNO EURUS LLC** 

**RICO (PTE) LTD** Singapore www.rico.com.sg

**FURUNO SHANGHAI CO., LTD.** 1401-PDF

Catalogue No. R-190b



## 12.1" Multi-Color LCD RADAR

# FR-8062/8122/8252

## Optimized detection with variable antenna rotation speed

- 12.1" SVGA color TFT LCD with echo colors
   True motion echo trail of 32 levels
- Superior short range target detection capability
- Advanced auto modes to automatically adjust gain, tuning and AC rain/sea for delivering the best available picture
- 48 rpm antenna for high-speed craft as well as for river use

- Up to three programmable radar settings can be selected to give the best radar performance in different sea conditions
- Auto plotter ARP-11 for automatic acquisition and tracking of 10 targets (option)
- Displays up to 100 AIS targets on the screen (with optional AIS interface.)



# FURUNO's new high-performance FR-8002 series fully complies with the IEC testing standard for small radar

The FURUNO FR-8002 series is a new 12.1" color radar that displays high quality radar images. The FR-8002 series fully complies with IEC 62252 testing standard for small radar to enhance the safety of your boating life.

The FR-8002 series radar presents outstanding short-range detection capability, detecting objects at the range of 20 m. The distance resolution is as fine as 15 m, helping to distinguish small targets in congested waterways. The maximum detection range has been greatly extended, thanks to the high sensitivity of its antenna radiator.

In addition, its high antenna rotation speed, of 48 rpm, allows the FR-8002 to be utilized on high speed craft and river vessels. The antenna rotation speed can be automatically adjusted according to the selected range scale. The range scale of this radar series can also be switched to display kilometers for use in rivers.

6ft open array

4ft open array

FURUNO





### **User friendly Control Knobs**

Control knobs for fine adjustment of gain, anti-clutter rain and sea.



### **Advanced Auto Mode**



The FR-8002 series is capable of constantly presenting the best possible pictures by simply pressing the respective knobs. The advanced auto mode automatically adjusts the tuning, gain and anti clutter controls. These settings can also be manually adjusted by turning the respective knobs on the front panel.

### **User Customized Modes**



When the vessel is on a regular route or under circumstances such as heavy rain and rough seas where special radar settings are required, the operator may simply press the CUSTOM key to activate the user-

customized operating mode. Up to three programs can be registered with specific settings for clutter controls and unwanted echo suppression, antenna rotation speed, etc., according to the given situation and specific usage.

### **Choice Of Antenna Units**

The FR-8002 series offers flexibility in its utilization for river-use, as well as, high-speed craft with its high speed antenna rotation. The antenna rotation speed can automatically be adjusted according to the selected range scale for optimum detection.

	Antenna rotation speed	Output power	Antenna length
FR-8062	24/36/48 rpm	6 kW	Eigh
FR-8122	24/36/48 rpm	12 kW	Either 4 ft or 6 ft
FR-8252	24/36/48 rpm	25 kW	

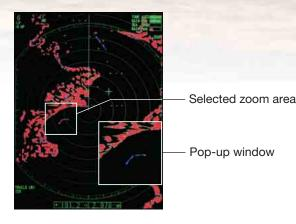
### **True Motion Echo Trail**



When connected with a heading sensor and position receiver, i.e. GPS, the FR-8002 series can display True Echo Trails to present true target movements in accordance with their speed-over-ground and course-over-ground. This mode provides intuitive monitoring of moving targets.

### **Zoom Mode**

There are three zoom modes available for the FR-8002 series to highlight a selected area in a pop-up window, which are relative, true and target zoom. With the target zoom mode, a selected ARP/AIS target is shown and tracked in a zoomed-in window.




### ARP/AIS

With the optional ARP board ARP-11, up to 10 targets can be acquired and tracked on the radar screen.

Additionally, up to 100 AIS targets can be presented with appropriate AIS data input.

Detailed information on up to two ARP/AIS targets can be displayed in the data cells at the bottom of the screen.



In this brochure, the echo images go beyond the outer most ring and cover the data area. The FR-8002 series does that to present wider overview of the surrounding area. The FR-8002 series can also restrict the presentation of echo images within the ring as in the ordinary radar setting.