JRC **JHS-183** AIS 2 IST SORT : RANGE BRG[®] RNGNM ETmin 5.00 270 9.75 180 15.00 90 20.31 180 25.00 - 0 0 4310 õ JHS-183 AIS ENT



- the JHS-183 sets the next step for best choice for long range reception

4.5-inch high brightness display
Dual color LED backlight
Displaying up to 200 AIS targets
Proven transponder design
Advanced interfacing possible



Features

The JHS-183 is an important piece of navigation equipment for collision avoidance and maneuvering, featuring an all new display and a transponder designed for long range reception.



Dual color LED backlight New

The JHS-183 incorporates many display modes readily available on a highly visible 4.5-inch LCD display. Besides the display being fully dimmable and backlit keys, it features dual LED backlight (white and orange), making it easy to operate in various light settings on the bridge.

No flush mount kit

With JRC's new design approach, a flush mount kit is not required and screws are nicely concealed behind the front cover.



Guard zone

This function allows the user to set a guard zone, providing a visual and audible alert for any vessel entering that area.

AIS-SART

The JHS-183 supports the reception of AIS-SART signals which are automatically sorted to the top of the screen.

Own group vessels

The JHS-183 incorporates a function that recognizes own group vessels. When presetting a vessel's identification, it can easily be shown on the display.

Self diagnosis

The built-in automatic self-diagnosis function allows easy maintenance and contributes to an ever higher system reliability.




AIS – the best choice for long range recep

Uniform operation

In keeping with the company's philosophy of an easy to use Man Machine Interface, the new generation displays have allowed JRC's engineers to develop an exciting new software approach for uniform operation.

The JHS-183 is able to display up to 200 AIS targets and the excellent on-screen menus will greatly shorten most users' learning period.



About AIS

The JHS-183 AIS is a ship borne system capable of regularly broadcasting own ship's unique information and continually receiving and displaying information broadcast from other vessels. The AIS can "see around corners", allowing avoidance of dangers before visual contact has been established. All ship's information including static and voyage related data such as the ship's name and cargo, as well as its dynamic navigational information, i.e., position, course, and speed can be transmitted and received.

Integration with navigation equipment

The JHS-183 is an important piece of navigation equipment onboard for collision avoidance and maneuvering. The information broadcast from other ships displayed on the AIS, together with the geographical information shown on the radar or ECDIS provides highly important data for strategic decisions and for prompt contact with other ships.



Remote Maintenance System (RMS)

JRC has the ability to cost-effectively monitor performance and functionality of the JHS-183 while at sea, significantly reducing downtime and maintenance costs. jrceurope.com/ rms



New transponder New

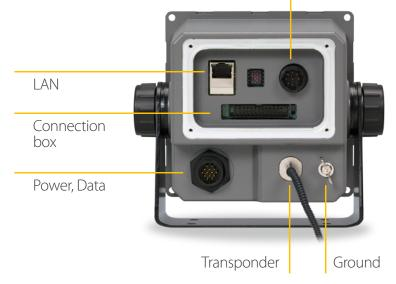
JRC's advantage of long range reception has been the basis for this new model. The outside of the transponder is the same as its predecessor, but the inner parts have been completely updated to the latest technologies, such as digital signal processing, increased circuit integration and optimized transmission power.

Interfacing

Interfacing is made easy and costeffective. Connect your radar or ECDIS, GPS and gyro to the display and you're all set.

With the (optional) all new connection box you'll receive all the interfacing you need for advanced networking, such as DGPS, alarm, long range, and more.

A dedicated pilot plug port and LAN interfacing for maintenance or connecting to the ship's network is also readily available.



Pilot plug

Installation

The JHS-183 consists of just two components, display and transponder. The components are light and compact with only one coax cable between the display and transponder required. This allows for a straightforward installation approach, significantly reducing the installation time.

Long LCD life

NQE-3150 (Wall mount type)

The LCD has a life span of 50,000 hours guaranteeing many years of continuous operation - regardless of the LED backlit color selected.

What's standard?

- AIS Controller
- AIS Transponder
- Control cable
- Spare parts
- Instruction manual

What's optional?

- Connection box
- Pilot plug box
- Control cable for NCM-983 CFQ-9183A/D/F (2/10/20m)
- Data cable for NQE-5183 CFQ-9193A/D/F (Wall mount cable 3/10/20m) CFQ-9173A (30cm)
- Pilot plug cable
- Pilot plug cable CFQ-6961 (20m)
- AC/DC Power supply unit
- NBD-577C (100/220V Manual Change)


NQE-5183

- AC power supply unit for Pilot PC
 - NBG-380 (120Vac output)
- Console mounting kit for NQE-3150 MPBX40498 (Color: 7.5BG7/2)
 - MPBX45388 (Color: N4.0)
- L-type adapter

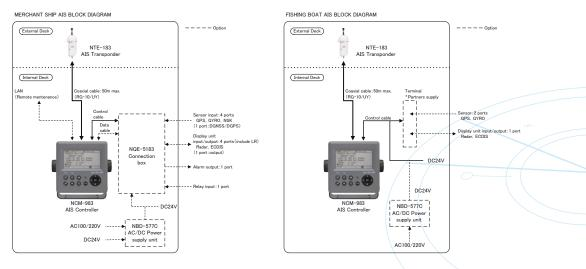
CFQ-9184

JRC Japan Radio Co., Ltd.

JHS-183 – dimensions



System diagram



JRC Japan Radio Co., Ltd.

JHS-183 – specifications

| Model | JHS-183 |
|-----------------------------------|--|
| Name | Automatic Identification System |
| IMO type approved | 0 |
| Frequency | 156.025-162.025 MHz, default channels 161.975 MHz, 162.025 MHz, DSC (receive only): 156.525 MHz |
| Frequency accuracy | Within $\pm 3 \times 10-6$ |
| Channel spacing | 25 kHz |
| Type of emission | AIS: G1D (F1D) |
| Type of modulation | AIS: GMSK |
| Power | 19-35V DC (optional AC/DC power supply unit 100-220V AC) |
| Consumption | Up to 3.0A (transmitting), up to 1.0A (receiving) |
| Output power | 12.5W/1W |
| Display New | 4.5-inch FSTN LCD (128 by 64 pixels) |
| Keyboard | 12 (backlit) keys |
| Dimmer | 4 levels |
| Interfacing (standard) | IEC61162-1/2 input: 2 ports (GPS, gyro) IEC61162-2 in/output: 1 port (radar or ecdis) |
| Interfacing (with connection box) | IEC61162-1/2 input: 3 ports (GPS, gyro, speed log) IEC61162-1/ITU-R M, 823-2: 1 port (DGPS) IEC61162-2 in/output: 3 ports (radar, ecdis, long range) IEC61993-2 alarm output: 1 port |
| IEC61162-1 input | GNS, GLL, DTM, GBS, VBW, RMC, HDT, ROT, GGA, VTG |
| IEC61162-2 input | ABM, ACA, ACK, AIR, BBM, LRI, LRF, VSD, SSD, EPV, HBT, VDS, AIQ |
| IEC61162-2 output | ABK, ACA, ALR, DSC, DSR, LRF, LR1, LR2, LR3, TXT, VDO, VDM, TRL, VER, NAK |
| LAN New | IEC 61162-450: 1 port (for maintenance and ship's network) |
| Pilot plug | IEC61162-2 in/output: 1 port |
| Pilot plug input | ABM, ACA, ACK, AIR, BBM, EPV, SPW, HBT, SSD, VSD, AIQ |
| Pilot plug output | ABK, ACA, ACS, ALR, TRL, TXT, SSD, VSD, VDM, VDO, VER, NAK, DSC, DSR |
| Transponder connection | Single coax cable (up to 50 m) from display to transponder |
| Ambient conditions | Operating temperature: -25 to 55°C (AIS Transponder) -15 to 55°C (AIS Controller, Connection box) IP protection rate: IP56 (AIS Transponder), IP55 (AIS Controller) Relative humidity: 0 to 95% non-condensing |

• Specifications may be subject to change without notice.

For further information, contact: